

# **Commodity Currencies Weekly Technicals**

Wednesday, 21 August 2013

#### **Technical Outlook**





For important disclosure information please see the end of the document.



#### **Technical Outlook**

Commodity currencies continue their depreciation versus the US Dollar and the Euro

Market	Short term view (1–3 weeks)
NZD/USD:	Has been rejected by this week's .8164 high and targets the .7693/83 support zone.
USD/CAD:	Tries to overcome the 1.0444 early August high and still targets the 1.0500 region.
EUR/AUD:	The 1.4996 current August high and 1.5016 July 2010 peak are expected to stall the advance.
EUR/NZD:	Rallies back towards the 1.7111/1.7261 resistance area which is expected to cap, though.
EUR/CAD:	Surge to the minor psychological 1.4000 level may turn out to be a false breakout to the upside.



## The Australian, New Zealand and Canadian Dollar vs. the US Dollar

Commodity currencies are once again losing ground versus the US Dollar

AUD-USD X-RATE (AUDUSD Curncy)								<b>∢</b> updata
Daily AUDUSD Curncy	Rebase NZ	DUSD Curno	y 31/12/12 R	ebase CAD	USD Curncy	31/12/12		Ar
Updata Professional : Data by Bloomberg C: 0.90144 -0.00566 (-0.62%)								106.0000
T: 09:54:03					2013	performanc	o to data	105.0000
1.00.07.00		Λ			2013	periormand		104.0000
			$\mathbf{V}$					103.0000
Ama M M								102.0000
	<u>^</u>	$\sqrt{1}$						101.0000
	$\sim$	$\sim$ [						100.0000
		$\sim$	\ <u>\</u>					99.0000
	<u></u>	~ ^ /	<u>~`{`\\/\</u>					98.0000
	~~~~~~~~~~~~~~~~~~~~~~~~~~~~~~~~~~~~~~~	~~h /	$\sqrt{\gamma}$		Λ			97.0000
<b>`</b>	$\sim$			M / M				96.0000
			ι	· W N	Nº.			95.3306
			\ <u>\</u>	· · · · ·	m/V	V		94.0000
			• ٨			New Zealand	Dollar -4.67%	93.0000
			M			Canadian D	Dollar -4.93%	92.0000
				1 N				
				~				91.0000
						Australian I	Dollar -13.27%	90.0000
				N	$\Lambda$	A -		89.0000
W/1/01/M								88.0000
								86.7265
								86.0000
								85.0000
2013								
Jan Feb	Mar	Apr	May	Jun	Jul	Aug	Sep	



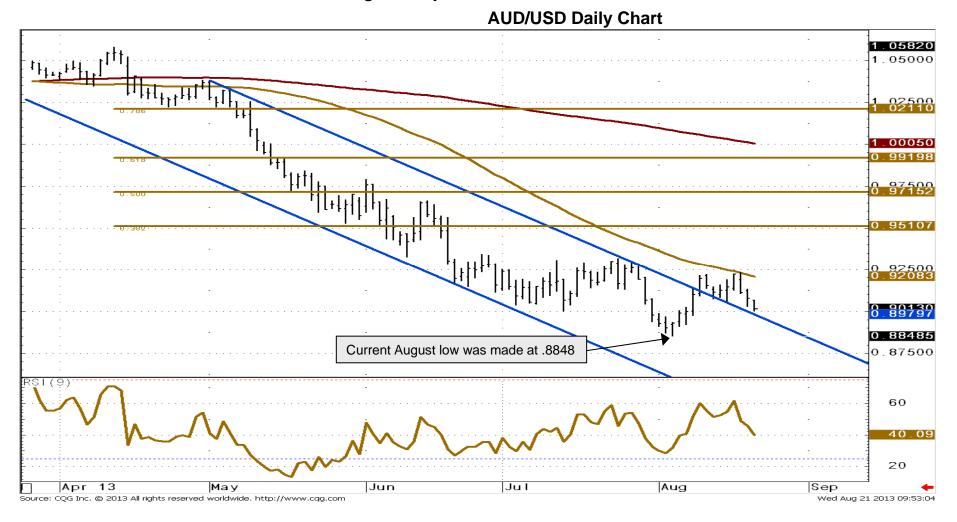
## The Australian, New Zealand and Canadian Dollar vs. the Euro

Commodity currencies are depreciating further versus the Euro

AUDEUR S	pot Exchang	e Rate - Pri	ce of 1 AUD	in EUR (AUD	EUR)				<b>∢</b> updata
Daily AUDE	EUR <mark>Rebase</mark>	NZDEUR (	Curncy 31/12	212 Rebase (	CADEUR Cu	rncy 31/12/12	21 Aug 2	2013 AUDEUR	Ar
Jpdata Professional : Dat		400/1							106.0000
C: 0.67323 T: 09:55:47	-0.00285 (-0	.42%)	. ^			2013 p	erformanc	e to date	105.0000
1.09.55.47		<u>^</u>	$\sqrt{1}$			-			104.0000
			$\gamma$ $\omega$	V					103.0000
~		~ ~ ~	$\Lambda$						102.0000
	- MΛ/		-						101.0000
	/ ¥ ¥		$\gamma \sim$						100.0000
<u>́</u> ЧМ	$\sim \sim$								99.0000
М		~~``	· \~/		M				98.0000
	$\sqrt{\sqrt{\sqrt{\sqrt{\sqrt{\sqrt{\sqrt{\sqrt{\sqrt{\sqrt{\sqrt{\sqrt{\sqrt{\sqrt{\sqrt{\sqrt{\sqrt{\sqrt{$	<u>v</u>	<b>V</b>	<u> </u>	<u> </u>	A ~ ~			97.0000
	~			<u> </u>		Nhan	~~^\		96.0000
				/	$\cdot$ $\cdot$ $\cdot$	<i>v</i> v	W		95.0000
				- \	$\Lambda \vee V$		V (		93.9414
					· \ .		aw Zeelend		93.0000
					- <b>\</b>	N	ew Zealand	Dollar -6.06%	92.0000
					_\∧		Canadian	Dollar -6.35%	91.0000
					_ V \ ∧	. Л			90.0000
					\  \	$\sqrt{\sqrt{2}}$	Australian	Dollar -14.55%	89.0000
					۷	VY	Australian		88.0000
							M		87.0000
									86,0000
							v		85.4468
									84.0000
								2013	
Jan	Feb	Mar	Apr	May	Jun	Jul	Aug	Sep	

## **AUD/USD - Daily Chart**

Please see comments in this morning's Daily Market Technicals



## NZD/USD - Daily Chart

Has been rejected by this week's .8164 high and targets the .7693/83 support zone

- Last week NZD/USD briefly overcame the .8139 June peak but did not manage to make a daily close above it.
- Therefore, even though a near three month high was made at .8164, we will retain our medium term bearish forecast while the currency pair remains below .8164.
- Our medium term downside target zone is still made up of the .7456/.7371 May 2012 low and November 2011 low. These remain our downside targets for the months to come but will only be properly back on the map once the current August low at .7693 has been fallen through.
- Immediate downside targets are the 61.8% Fibonacci retracement of the August rally at .7867, followed by the 78.6% retracement at .7786 and the June 11 low at .7760.
- Minor resistance comes in around the 38.2% Fibonacci retracement at .7980 and significant resistance at the July and current August highs at .8107/64.

Support	Resistance	1-Week View	1-Month View
.7867&.7786	.7980&.8059		-
.7693/83	.8107/64		





## NZD/USD - Weekly Chart

Drops towards the 200 week moving average at .7802

NZD/USD Weekly Chart



## **USD/CAD - Daily Chart**

Tries to overcome the 1.0444 early August high and still targets the 1.0500 region

- > USD/CAD is currently trying to rise above the 1.0442/44 mid-July and early August highs.
- Once it has managed to do so, the 61.8% Fibonacci retracement of the July decline at 1.0470 and then the minor psychological 1.0500 level will be in focus.
- Further up lurks the 1.0656/75 resistance area (July and August 2010 highs and the 2011 peak) which will be targeted once the July high at 1.0608 has been overcome on a daily chart closing basis.
- > Another potential longer term upside target can be seen around the 2010 peak at 1.0850, made in May of that year.
- Only unexpected failure at the 1.0247 July low would void our forecast and lead to the 2012-13 support line at 1.0148 being eyed instead. This we do not expect to happen.
- > Support is around the 55 day moving average at 1.0362.

Support	Resistance	1-Week View	1-Month View
1.0385/62	1.0470/1.0500	_	
1.0305&1.0247	1.0531/1.0608		



#### **USD/CAD** Daily Chart

## **USD/CAD - Weekly Chart**

Recovery from the 38.2% Fibonacci retracement at 1.0236 is ongoing



USD/CAD Weekly Chart

## **EUR/AUD - Daily Chart**

The 1.4996 current August high and 1.5016 July 2010 peak are expected to stall the advance

- > EUR/AUD's recent slide from its near three year high at 1.4996 took it to 1.4443 before it shot back up again.
- Despite this week's rally we do not expect to see a daily New York close above the 1.4996 level and the July 2010 high at 1.5016 being made.
- As long as the 1.5016 level caps, a slip back to the 1.4478/1.4397 support area should soon be seen. It is where the June and early as well as mid-July highs were made. Together with the five month support line at 1.4290 it should underpin EUR/AUD in the weeks ahead.
- > Only if a daily chart close above 1.5016 were to be made, would the May 2010 peak at 1.5463 be targeted.
- > Expect to see renewed consolidation over the next few days and weeks.

Support	Resistance	1-Week View	1-Month View
1.4478/1.4397	1.4996/1.5016	-	+
1.4335/1.4290	1.5463/1.5500		

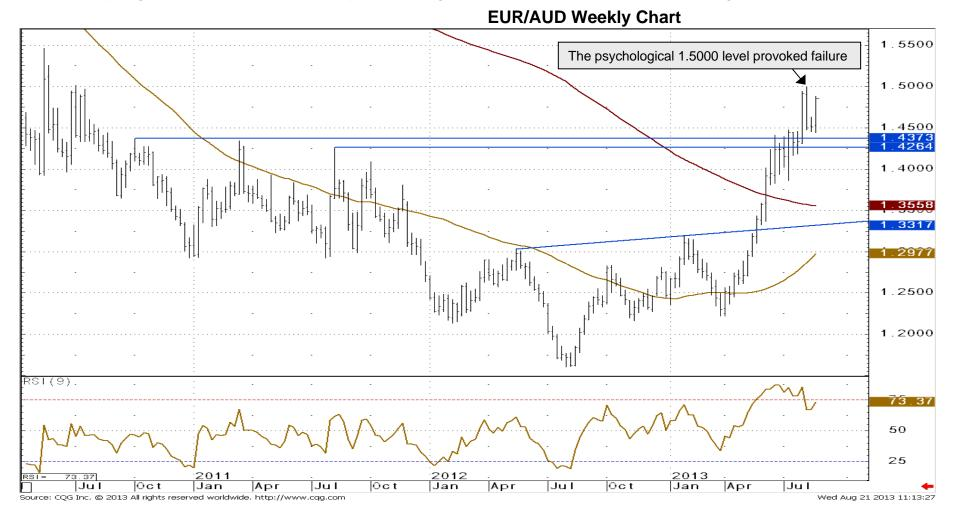


#### **EUR/AUD Daily Chart**



#### **EUR/AUD - Weekly Chart**

While staying below the 1.5016 July 2010 high the 1.4373 October 2010 high is to be retested



## **EUR/NZD - Daily Chart**

Rallies back towards the 1.7111/1.7261 resistance area which is expected to cap, though

- Last week's decline in EUR/NZD stopped just short of the two month support line at 1.6317 before rallying strongly this week.
- Despite the recent swift advance we expect the June and current August highs at 1.7111/1.7261 to cap. Within this resistance area the 200 week moving average and 50% retracement of the 2011-12 decline can also be found.
- Provided that things pan out as expected, the two month support line at 1.6317 and the 1.6229 July low should be fallen through in the weeks to come.
- While EUR/NZD stays above the July low at 1.6229 on a daily chart closing basis, however, the medium term up trend remains intact.
- If not, a major top will have been formed with a slip back towards the 200 day moving average at 1.5996 then being on the cards.

Support	Resistance	1-Week View	1-Month View
1.6677&1.6396	1.7111/1.7261		+
1.6317/1.6229	1.7752/1.7814		~

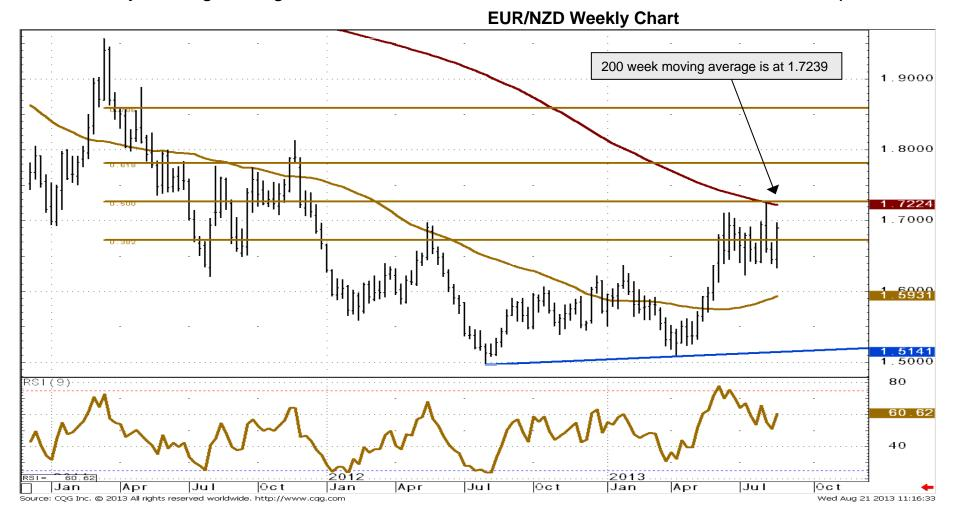


#### **EUR/NZD** Daily Chart



#### **EUR/NZD - Weekly Chart**

The 200 day moving average and 50% retracement at 1.7224/39 should continue to cap



## **EUR/CAD - Daily Chart**

Surge to the minor psychological 1.4000 level may turn out to be a false breakout to the upside

- > EUR/CAD's brief consolidation ended last week at the four month support line before it shot back up to 1.4000.
- > We do not trust this latest advance, however, and believe that a false breakout higher is currently being made with the 1.3818 June high soon expected to be retested.
- > Having said that, only a drop through last week's low at 1.3664, would mean that an interim top has been made.
- Only then will the current August low at 1.3600 be back in the picture. Should it be fallen through, the 1.3431 July low will be targeted.
- > While trading above this level our medium and long term bullish forecasts will remain valid, however.
- At present we have to allow for a rise to above the 1.4000 level in which case the November 2011 high at 1.4076 will be in focus. Above it is the 1.4176 October 2011 high.

Support	Resistance	1-Week View	1-Month View
1.3818&1.3770	1.4000&1.4076		
1.3700&1.3664	1.4176&1.4315		



#### **EUR/CAD** Daily Chart



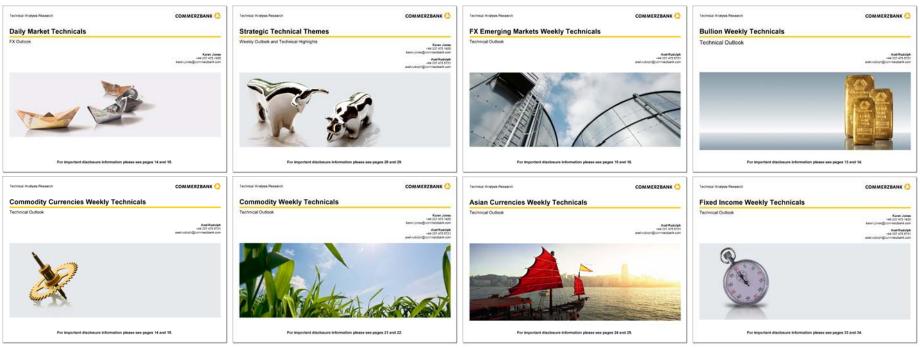
#### **EUR/CAD - Weekly Chart**

Flirts with the 1.4000 region; resistance above it is around the 1.4076 November 2011 high



EUR/CAD Weekly Chart





#### Other technical analysis reports we publish are:

- Monday: Daily Market Technicals (FX), Strategic Technical Themes, FX Emerging Markets Technicals;
- Tuesday: Daily Market Technicals (FX), Bullion Weekly Technicals;
- Wednesday: Daily Market Technicals (FX), Commodity Weekly;
- Thursday: Daily Market Technicals (FX), Asian Currencies Weekly Technicals, FX Strategy;
- Friday: Daily Market Technicals (FX), Fixed Income Weekly Technicals.



#### Disclaimer

This document has been created and published by the Corporates & Markets division of Commerzbank AG, Frankfurt/Main or Commerzbank's branch offices mentioned in the document. Commerzbank Corporates & Markets is the investment banking division of Commerzbank, integrating research, debt, equities, interest rates and foreign exchange. The author(s) of this report, certify that (a) the views expressed in this report accurately reflect their personal views; and (b) no part of their compensation was, is, or will be directly or indirectly related to the specific recommendation(s) or views expressed by them contained in this document. The analyst(s) named on this report are not registered / qualified as research analysts with FINRA and are not subject to NASD Rule 2711.

#### Disclaimer

This document is for information purposes only and does not take account of the specific circumstances of any recipient. The information contained herein does not constitute the provision of investment advice. It is not intended to be and should not be construed as a recommendation, offer or solicitation to acquire, or dispose of, any of the financial instruments mentioned in this document and will not form the basis or a part of any contract or commitment whatsoever.

The information in this document is based on data obtained from sources believed by Commerzbank to be reliable and in good faith, but no representations, guarantees or warranties are made by Commerzbank with regard to accuracy, completeness or suitability of the data. The opinions and estimates contained herein reflect the current judgement of the author(s) on the data of this document and are subject to change without notice. The opinions do not necessarily correspond to the opinions of Commerzbank. Commerzbank does not have an obligation to update, modify or amend this document or to otherwise notify a reader thereof in the event that any matter stated herein, or any opinion, projection, forecast or estimate set forth herein, changes or subsequently becomes inaccurate.

The past performance of financial instruments is not indicative of future results. No assurance can be given that any opinion described herein would yield favourable investment results. Any forecasts discussed in this document may not be achieved due to multiple risk factors including without limitation market volatility, sector volatility, corporate actions, the unavailability of complete and accurate information and/or the subsequent transpiration that underlying assumptions made by Commerzbank or by other sources relied upon in the document were inapposite.

Neither Commerzbank nor any of its respective directors, officers or employees accepts any responsibility or liability whatsoever for any expense, loss or damages arising out of or in any way connected with the use of all or any part of this document.

Commerzbank may provide hyperlinks to websites of entities mentioned in this document, however the inclusion of a link does not imply that Commerzbank endorses, recommends or approves any material on the linked page or accessible from it. Commerzbank does not accept responsibility whatsoever for any such material, nor for any consequences of its use.

This document is for the use of the addressees only and may not be reproduced, redistributed or passed on to any other person or published, in whole or in part, for any purpose, without the prior, written consent of Commerzbank. The manner of distributing this document may be restricted by law or regulation in certain countries, including the United States. Persons into whose possession this document may come are required to inform themselves about and to observe such restrictions. By accepting this document, a recipient hereof agrees to be bound by the foregoing limitations



#### **Disclaimer (contd.)**

#### Additional notes to readers in the following countries:

Germany: Commerzbank AG is registered in the Commercial Register at Amtsgericht Frankfurt under the number HRB 32000. Commerzbank AG is supervised by the German regulator Bundesanstalt für Finanzdienstleistungsaufsicht (BaFin), Marie-Curie-Strasse 24-28, 60439 Frankfurt am Main, Germany.

United Kingdom: This document has been issued or approved for issue in the United Kingdom by Commerzbank AG London Branch. Commerzbank AG, London Branch is authorised by Bundesanstalt für Finanzdienstleistungsaufsicht (BaFin) and subject to limited regulation by the Financial Conduct Authority and Prudential Regulation Authority. Details on the extent of our regulation by the Financial Conduct Authority and Prudential Regulation Authority. Details on the extent of our regulation by the Financial Conduct Authority and Prudential Regulation Authority are available from us on request. This document is directed exclusively to eligible counterparties and professional clients. It is not directed to retail clients. No persons other than an eligible counterparty or a professional client should read or rely on any information in this document. Commerzbank AG, London Branch does not deal for or advise or otherwise offer any investment services to retail clients.

United States: This document has been approved for distribution in the US under applicable US law by Commerz Markets LLC ("Commerz Markets"), a wholly owned subsidiary of Commerzbank AG and a US registered broker-dealer. Any securities transaction by US persons must be effected with Commerz Markets. Under applicable US law; information regarding clients of Commerz Markets may be distributed to other companies within the Commerzbank group. This report is intended for distribution in the United States solely to "institutional investors" and "major U.S. institutional investors," as defined in Rule 15a-6 under the Securities Exchange Act of 1934. Commerz Markets is a member of FINRA and SIPC.

**Canada:** The information contained herein is not, and under no circumstances is to be construed as, a prospectus, an advertisement, a public offering, an offer to sell securities described herein, in Canada or any province or territory thereof. Any offer or sale of the securities described herein in Canada will be made only under an exemption from the requirements to file a prospectus with the relevant Canadian securities regulators and only by a dealer properly registered under applicable securities laws or, alternatively, pursuant to an exemption from the dealer registration requirement in the relevant province or territory of Canada in which such offer or sale is made. Under no circumstances is the information contained herein to be construed as investment advice in any province or territory of Canada and is not tailored to the needs of the recipient. In Canada, the information contained herein is intended solely for distribution to Permitted Clients (as such term is defined in National Instrument 31-103) with whom Commerz Markets LLC deals pursuant to the international dealer exemption. To the extent that the information contained herein references securities of an issuer incorporated, formed or created under the laws of Canada or a province or territory of Canada, any trades in such securities may not be conducted through Commerz Markets LLC. No securities commission or similar regulatory authority in Canada has reviewed or in any way passed upon these materials, the information contained herein or the meetits of the securities described herein and any representation to the contrary is an offence.

European Economic Area: Where this document has been produced by a legal entity outside of the EEA, the document has been re-issued by Commerzbank AG, London Branch for distribution into the EEA.

Singapore: This document is furnished in Singapore by Commerzbank AG, Singapore branch. It may only be received in Singapore by an institutional investor as defined in section 4A of the Securities and Futures Act, Chapter 289 of Singapore ("SFA") pursuant to section 274 of the SFA.

Hong Kong: This document is furnished in Hong Kong by Commerzbank AG, Hong Kong Branch, and may only be received in Hong Kong by 'professional investors' within the meaning of Schedule 1 of the Securities and Futures Ordinance (Cap.571) of Hong Kong and any rules made there under.

Japan: Commerzbank AG, Tokyo Branch is responsible for the distribution of Research in Japan. Commerzbank AG, Tokyo Branch is regulated by the Japanese Financial Services Agency (FSA).

Australia: Commerzbank AG does not hold an Australian financial services licence. This document is being distributed in Australia to wholesale customers pursuant to an Australian financial services licence exemption for Commerzbank AG under Class Order 04/1313. Commerzbank AG is regulated by Bundesanstalt für Finanzdienstleistungsaufsicht (BaFin) under the laws of Germany which differ from Australian laws.

© Commerzbank AG 2013. All rights reserved. Version 9.14

Commerzbank Corporates & Markets						
	Frankfurt	London	New York	Singapore Branch	Hong Kong Branch	
	Commerzbank AG	Commerzbank AG	Commerz Markets LLC	Commerzbank AG	Commerzbank AG	
		London Branch				
	DLZ - Gebäude 2, Händlerhaus	PO BOX 52715	2 World Financial Center,	71 Robinson Road, #12-01	29/F, Two IFC 8	
	Mainzer Landstraße 153	30 Gresham Street	31st floor	Singapore 068895	Finance Street Central	
	60327 Frankfurt	London, EC2P 2XY	New York,	•	Hong Kong	
			NY 10020-1050			
	Tel: + 49 69 136 21200	Tel: + 44 207 623 8000	Tel: + 1 212 703 4000	Tel: +65 631 10000	Tel: +852 3988 0988	





Karen Jones Head of FICC Technical Analysis

Tel. +44 207 475 1425 Mail karen.jones@commerzbank.com Axel Rudolph Senior Technical Analyst

Tel. +44 207 475 5721 Mail axel.rudolph@commerzbank.com Zentrale Kaiserplatz Frankfurt am Main www.commerzbank.de

Postfachanschrift 60261 Frankfurt am Main Tel. +49 (0)69 / 136-20 Mail info@commerzbank.com